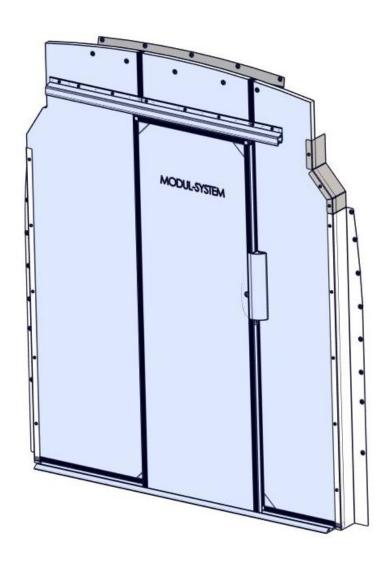
ASSEMBLY INSRUCTION SLIDING DOOR TRANSIT H2 EU HIGH

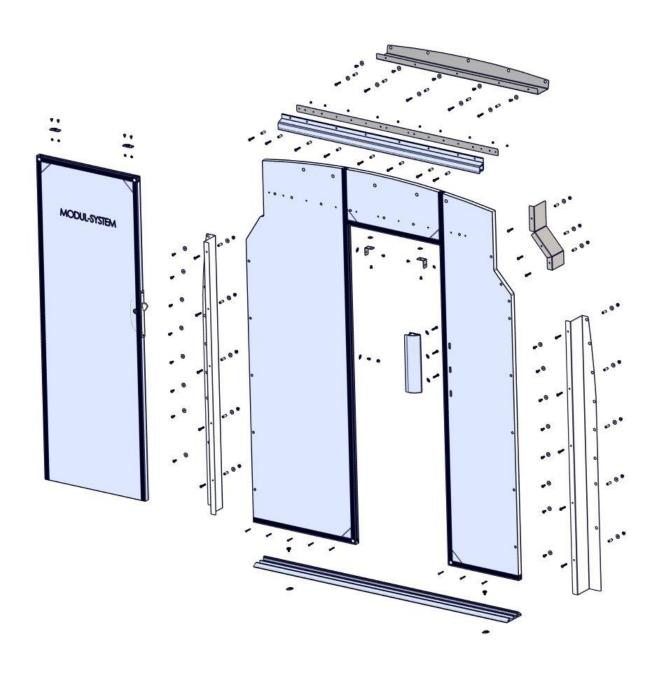
Doc No: 102153

Revision: 01

Composer file: 102120



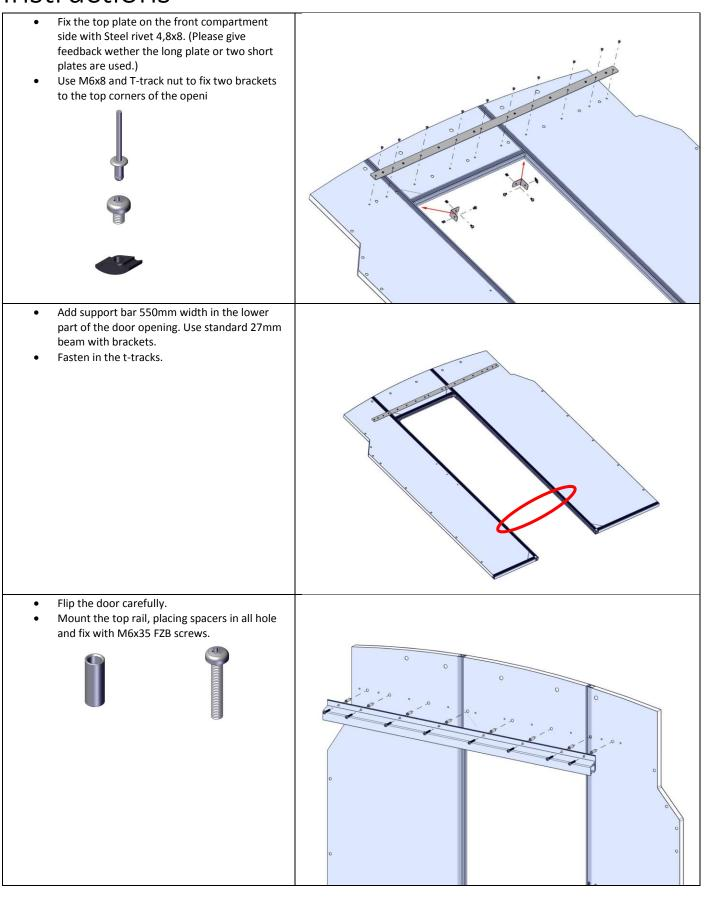
Exploded view

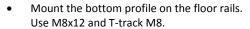


Fittings

R11845 - Steel rivet 4,8x8	R4517 - Screw MRT M6x8 FZB	R50350 - T-track nut M6 8x23x8	R6165 - Spacer 10x1,5x26
R6329 - Screw MRT M6x35 FZB	R50617 - Safety screw 10,8 M8x12	R6312 - T-track nut M8 12x35x8	R6336 - Washer 6,4x20x1,5
R6339 - Screw MRT M6x16 FZB	R6300 - Locking Nut w flange M6 FZB	R1008 - Screw M6S M6x10 FZB	R6182 - Protection Cap - Bolt and Nut
R6334 - Screw RXS 4,2x38 FZB			

Instructions





- If there is no floor rail, use appropriate length M8 screws and safety nuts.
- Note: Check position of rail with wall mounted before fastening it.







- Mount the top bracket to the top beam.
- Use M6x16 FZB screws and washer.





